OHT Costing By Care Type for: 57. North Toronto Health Collaboration

EXPENSES AND SERVICE VOLUMES BY HOSPITAL CARE TYPE

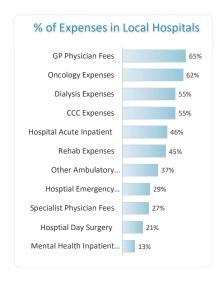
Attributed Population:	178,053
OHT Size Group:	Moderate
Network Type:	standalone
Network Region:	TC

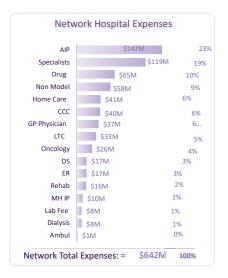
# of Hospitals: 1							
Hospital Name:	Type	Funding (\$M)	IP CMI	Acute UC	Acute UC Expected	ER UC Actual	ER UC Expected
Sunnybrook Health Sciences Centre	Teaching	\$631	1.81	\$6,264	\$6,075	\$6,906	\$7,165

Health Spending and Localization for:

57. North Toronto Health Collaboration

	Expenses by Service Type	Total Expenses	\$ in local hospitals	% local hospitals
		T1	T2	T2/T1
а	Hospital Acute Inpatient	\$147M	\$68M	46%
)	Hosptial Day Surgery	\$17M	\$4M	21%
	Hosptial Emergency Room	\$17M	\$5M	29%
	Dialysis Expenses	\$8M	\$5M	55%
	Oncology Expenses	\$26M	\$16M	62%
	Other Ambulatory Expenses	\$1M	\$0M	37%
	Rehab Expenses	\$16M	\$7M	45%
	CCC Expenses	\$40M	\$22M	55%
	Mental Health Inpatient Expense	\$10M	\$1M	13%
= a to	Hospital Expenses	\$281M	\$127M	45%
2	Non-Model Expenses	\$58M	-	
:A1+A2	Hospital Total including non mor	\$339M	-	
	GP Physician Fees	\$37M	\$24M	65%
	Specialist Physician Fees	\$119M	\$32M	27%
	Lab of Physician Fees	\$8M		
	LTC Expenses	\$33M		
	Home Care Expenses	\$41M		
	Drug Fee Paid	\$65M		
l=A to G	Grand Total Expenses	\$642M		





OHT Localization% for: Acute Inpatient Expenses

\$49M.

33%

\$10M,

Where services were provided?

OHT Localization% for: Physician Specialists Fees

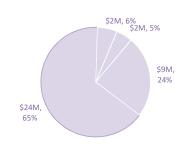


27% by #57. North Toronto Health Collaboration (Moderate, TC) 15% by #52. UHN (Very Large, TC)

9% by #12. North York Central Health System (Very Large, Cen)

49% By other networks

OHT Localization% for: GP Physicians Fees



65% by #57. North Toronto Health Collaboration (Moderate, TC) 6% by #52. UHN (Very Large, TC)

5% by #12. North York Central Health System (Very Large, Cen) 24% By other networks

\$20M, 14%

46% by #57. North Toronto Health Collaboration (Modera

14% by #52. UHN (Very Large, TC)

7% by #15. Mount Sinai (Very small, TC)

33% By other networks

\$68M 46%